
# The Ultimate Manual for Beginners to Master the Cricut Maker and Explore Air

If you're a beginner to the world of crafting, then you may have heard of the Cricut Maker and Explore Air machines. These machines are electronic cutting machines that can cut a wide variety of materials, including paper, cardstock, vinyl, and fabric. This makes them perfect for creating a variety of projects, from simple stickers to complex home décor.

If you're thinking about purchasing a Cricut machine, then this manual is for you. In this manual, we'll cover everything you need to know about using a Cricut machine, from setting up your machine to creating your first project.



CRICUT: The Ultimate Manual for Beginners to Master The Cricut Maker and Explore Air 2. Discover all the Projects Ideas You Can Create and How to Start a Profitable Cricut Business by Pamela Craft

★★★★ ★ 4.2 0	out of 5
Language	: English
File size	: 23628 KB
Text-to-Speech	: Enabled
Screen Reader	: Supported
Enhanced typesetting	: Enabled
Print length	: 269 pages
Lending	: Enabled



Getting Started

**Setting Up Your Machine** 

The first step to using your Cricut machine is to set it up. This is a relatively simple process, but there are a few things you'll need to do to ensure that your machine is set up correctly.

- 1. Unpack your Cricut machine and all of its accessories.
- 2. Place your machine on a flat, stable surface.
- 3. Connect the power cord to your machine and plug it into an outlet.
- 4. Turn on your machine.
- 5. Follow the on-screen instructions to set up your machine.

#### **Creating Your First Project**

Once your machine is set up, you're ready to create your first project. To do this, you'll need to choose a design and then follow the instructions in Design Space to create your project.

Design Space is a free software program that you can use to create designs for your Cricut machine. Design Space has a library of thousands of free designs, or you can create your own designs.

Once you have chosen a design, you'll need to follow the instructions in Design Space to create your project. These instructions will vary depending on the design you choose, but they will generally include the following steps:

- 1. Select the material you want to cut.
- 2. Load the material onto your Cricut machine.
- 3. Press the "Go" button.

Your Cricut machine will then cut your design out of the material. Once your design is cut, you can remove it from the machine and assemble it.

#### **Tips for Using Your Cricut Machine**

Here are a few tips to help you get the most out of your Cricut machine:

- Use the correct blade for the material you are cutting.
- Make sure that your material is properly loaded onto the machine.
- Follow the instructions in Design Space carefully.
- Be patient and don't be afraid to experiment.

#### Troubleshooting

If you're having problems with your Cricut machine, there are a few things you can do to troubleshoot the problem.

- 1. Make sure that your machine is properly plugged in and turned on.
- 2. Check the material you are cutting to make sure that it is compatible with your machine.
- 3. Make sure that the blade is sharp and properly inserted into the machine.
- 4. Follow the instructions in Design Space carefully.
- 5. If you are still having problems, contact Cricut customer support.

The Cricut Maker and Explore Air are powerful machines that can help you create a variety of projects. By following the instructions in this manual, you


can learn how to use your Cricut machine to create beautiful and unique projects.

\*\*Alt attributes for images:\*\*

\* A woman using a Cricut Maker to cut out a design from cardstock. \* A close-up of a Cricut Explore Air machine cutting out a design from vinyl. \* A variety of projects that have been created using a Cricut machine, including stickers, home décor, and clothing.

\*\*Long tail title:\*\*

The Ultimate Manual for Beginners to Master the Cricut Maker and Explore Air: Step-by-Step Instructions for Creating Beautiful and Unique Projects



CRICUT: The Ultimate Manual for Beginners to Master The Cricut Maker and Explore Air 2. Discover all the Projects Ideas You Can Create and How to Start a Profitable Cricut Business by Pamela Craft


****	4.2 out of 5
Language	: English
File size	: 23628 KB
Text-to-Speech	: Enabled
Screen Reader	: Supported
Enhanced types	etting: Enabled
Print length	: 269 pages
Lending	: Enabled





## The True Story of One Family's Journey from War-Torn Austria to the Ghettos of Poland

In the heart of Europe, where the horrors of the Holocaust unfolded, there is a story of resilience and survival that deserves to be told. This is the story...



### The Enduring Love of The Tayamni Second Edition: A Literary Analysis

The Tayamni Second Edition, a literary masterpiece that has stood the test of time, has enthralled readers worldwide with its poignant narrative...